OPEN ACCESS



Diversity of Dust Properties in External Galaxies Confirmed by Polarization Signals from Type II Supernovae

Takashi Nagao 1 , Ferdinando Patat 2 , Keiichi Maeda 3 , Dietrich Baade 2 , Seppo Mattila 1,4 , stefan Taubenberger 5 , Rubina Kotak 1 , Aleksandar Cikota 6 , Hanindyo Kuncarayakti 1 , Mattia Bulla 7,8,9 , and Justyn Maund 1 , Department of Physics and Astronomy, University of Turku, FI-20014 Turku, Finland; takashi.nagao @utu.fi

2 European Southern Observatory, Karl-Schwarzschild-Str. 2, D-85748 Garching b. München, Germany 3 Department of astronomy, Kyoto University, Kitashirakawa-Oiwake-cho, Sakyo-ku, Kyoto 606-8502, Japan 4 School of Sciences, European University Cyprus, Diogenes street, Engomi, 1516 Nicosia, Cyprus 5 Max-Planck-Institut für Astrophysik, Karl-Schwarzschild-Str. 1, D-85748 Garching b. München, Germany 6 European Organisation for Astronomical Research in the Southern Hemisphere (ESO), Alonso de Cordova 3107, Vitacura, Casilla 19001, Santiago de Chile, Chile 7 Department of Physics and Earth Science, University of Ferrara, via Saragat 1, I-44122 Ferrara, Italy 8 INFN - Sezione di Ferrara, via Saragat 1, I-44122 Ferrara, Italy 9 The Oskar Klein Centre, Department of Astronomy, Stockholm University, AlbaNova, SE-10691 Stockholm, Sweden 10 Department of Physics and Astronomy, University of Sheffield, Hicks Building, Hounsfield Road, Sheffield S3 7RH, UK Received 2022 July 6; revised 2022 November 1; accepted 2022 November 21; published 2022 December 6

Abstract

Investigating interstellar (IS) dust properties in external galaxies is important not only to infer the intrinsic properties of astronomical objects but also to understand the star/planet formation in the galaxies. From the non-Milky Way-like extinction and interstellar polarization (ISP) observed in reddened Type Ia supernovae (SNe), it has been suggested that their host galaxies contain dust grains whose properties are substantially different from the Milky Way (MW) dust. It is important to investigate the universality of such non-MW-like dust in the universe. Here we report spectropolarimetry of two highly extinguished Type II SNe (SN 2022aau and SN 2022ame). SN 2022aau shows a polarization maximum at a shorter wavelength than MW stars, which is also observed in some Type Ia SNe. This is clear evidence for the existence of non-MW-like dust in its host galaxy (i.e., NGC 1672). This fact implies that such non-MW-like dust might be more common in some environments than expected, and thus it might affect the picture of the star/planet formation. On the other hand, SN 2022ame shows MW-like ISP, implying the presence of MW-like dust in its host galaxy (i.e., NGC 1255). Our findings confirm that dust properties of galaxies are diverse, either locally or globally. The present work demonstrates that further investigation of IS dust properties in external galaxies using polarimetry of highly reddened SNe is promising, providing a great opportunity to study the universality of such non-MW-like dust grains in the universe.

Unified Astronomy Thesaurus concepts: Interstellar dust (836); Type II supernovae (1731); Spectropolarimetry (1973)

1. Introduction

Clarifying the interstellar (IS) dust properties in external galaxies is crucial not only for inferring the intrinsic properties of astronomical objects but also for understanding the star/planet formation in galaxies beyond the Milky Way (MW), where dust plays important roles in the radiative transfer and chemistry. Dust properties in the MW and the Large/Small Magellanic Clouds have been extensively studied through analysis of the extinction in stars and the dust radiation (e.g., Draine 2003, for a review), while in external galaxies they have been investigated in much less detail.

The existence of non-MW-like dust in external galaxies has been implied by the non-MW-like extinction observed in reddened Type Ia supernovae (SNe), where smaller total-to-selective extinction ratios ($R_{\rm V} \lesssim 2$; e.g., Tripp 1998; Elias-Rosa et al. 2006, 2008; Krisciunas et al. 2006; Kowalski et al. 2008; Nobili & Goobar 2008; Wang et al. 2008; Folatelli et al. 2010; Amanullah et al. 2014, 2015; Burns et al. 2014; Cikota et al. 2016) compared to the typical values for dust extinction in the MW ($R_{\rm V} \sim 3.1$; e.g., Fitzpatrick & Massa 2007) have been

Original content from this work may be used under the terms of the Creative Commons Attribution 4.0 licence. Any further distribution of this work must maintain attribution to the author(s) and the title of the work, journal citation and DOI.

found. Similarly, for some Type IIP SNe, Poznanski et al. (2009) reported a steep extinction law ($R_V < 2$) by analyzing their light curves using an empirical standardization method.

The dust in the line of sight to SNe not only extinguishes, but also polarizes the SN light (interstellar polarization, ISP). This allows us to investigate the properties of the dust in the line of sight from polarimetric observations of SNe, particularly from the empirical relation between extinction and the wavelength of the polarization maximum, λ_{max} , by (Serkowski et al. 1975, $R_V \sim 5.5 \lambda_{\rm max}$ [μ m]). The ISP of reddened Type Ia SNe shows a polarization maximum at shorter wavelengths ($\lambda_{\text{max}} \lesssim 0.4 \ \mu\text{m}$; e.g., Patat et al. 2015; Zelaya et al. 2017) than the typical MW ISP ($\lambda_{\rm max} \sim 0.545~\mu{\rm m}$; Serkowski et al. 1975). A similar property has also been reported for the ISP toward other types of transients, including the Type Ib/c SN 2005bf (Maund et al. 2007) and the optical transient NGC 300 OT2008-1 (Patat et al. 2010). On the other hand, the Type II SN 1999gi shows an MW-like ISP curve for its host galaxy, characterized by $\lambda_{\rm max} = 0.53 \ \mu {\rm m}$ (Leonard & Filippenko 2001). This demonstrates the existence of MW-like dust in its host galaxy.

It is important to investigate the universality of such non-MW-like dust in the universe. If such non-MW-like dust grains are common at least in some places in external galaxies, it might qualitatively affect the derivation of the intrinsic properties of astronomical objects and the picture of star/

Table 1
Observation Log and the Estimated Serkowski Parameters

SN	Date (UT)	Phase ^a	Airmass	Exposure Time	P _{max} (%)	$\lambda_{\max}(\mathring{\mathbf{A}})$	K
SN 2022aau	2022-1-28.11	+7.51	1.3	4 × 300 s	$13.72^{+4.23}_{-0.14}$	800+90	$0.5^{+0.1}_{-0.1}$
	2022-3-24.10	+62.50	2.3	$4 \times 300 \mathrm{s}$			
SN 2022ame	2022-1-30.10	+2.59	1.4	$4 \times 600 \mathrm{s}$	$1.44^{+0.01}_{-0.06}$	5300^{+190}_{-310}	$1.7^{+0.4}_{-0.4}$
	2022-3-1.02	+32.51	1.5	$4 \times 450 \text{ s}$			

Note.

planet formation in galaxies. Given that the existence of non-MW-like dust has been inferred mainly for Type Ia SN host galaxies and similar investigations for core-collapse SNe have been quite limited, it is important to increase the number of ISP measurements toward core-collapse SNe; by studying them, we may probe the properties of the IS dust in different types of galaxies from the MW and Type Ia SN host galaxies, or in different environments within the same galaxies.

In this work, we study the ISP of two reddened Type II SNe, i.e., SNe 2022aau and 2022ame. SN 2022aau was discovered on 2022 January 20.60 UT during the ongoing D < 40 Mpc (DLT40) 1 day cadence SN search (Tartaglia et al. 2018) in NGC 1672 (Bostroem et al. 2022a), located at z = 0.004440 (Allison et al. 2014). About 1 day later, the object was classified as a Type II SN (Siebert & Foley 2022). A nondetection of SN 2022aau on 2022 January 19.56 UT, which is about 1 day before the detection, was reported (Bostroem et al. 2022a). SN 2022ame was discovered on 2022 January 27.51 UT in NGC 1255 (Itagaki 2022), located at z = 0.005624 (Koribalski et al. 2004). About 1 day later, the object was classified as a Type II SN (Bostroem et al. 2022b). The nondetection of SN 2022ame on 2022 January 24.86 UT, which is about 3 days before the detection, was obtained by the Asteroid Terrestrial-impact Last Alert System (Tonry et al. 2018). In the following section, we present details of our observations. In Section 3, we discuss the ISP of these SNe.

2. Observations and Data Reduction

We have conducted spectropolarimetric observations for SNe 2022aau and 2022ame, using the FOcal Reducer/lowdispersion Spectrograph 2 (hearafter FORS2; Appenzeller et al. 1998) instrument mounted on the Cassegrain focus of the Very Large Telescope (VLT) UT1 (Antu) unit telescope in Chile. The log of the observations is shown in Table 1. We used FORS2 as a dual-beam polarimeter. The spectrum produced by a grism is split by a Wollaston prism into two beams with orthogonal direction of polarization: ordinary (o) and extraordinary (e) beams pass through a half-wave retarder plate (HWP). We used the lowresolution G300V grism coupled to a 1"0 slit, giving a spectral coverage of 3800–9200 Å, a dispersion of \sim 3.2 Å pixel⁻¹ and a resolution of ~11.5 Å (FWHM) at 5580 Å. We adopted HWP angles of 0°, 22°.5, 45° and 67°.5, which are measured between the acceptance axis of the ordinary beam of the Wollaston prism (which was aligned to the north-south direction) and the fast axis of the retarder plate.

The data were reduced by standard methods with IRAF¹¹ following Patat & Romaniello (2006). The ordinary and extraordinary beams were extracted by the PyRAF apextract.

apall task with a fixed aperture size of 10 pixels and then separately binned in 100 Å bins in order to improve the signal-to-noise ratio. The HWP zero-point angle chromatism was corrected based on the data in the FORS2 user manual. The wavelength scale for the Stokes parameters was corrected to the rest-frame using the redshift of the galaxies.

3. Results and Discussion

Figure 1 presents the polarization spectra of SNe 2022aau and 2022ame. SN 2022aau shows a high degree of polarization, i.e., $P \gtrsim 3.0\%$ at $\lambda \sim 4500$ Å, as well as a steep wavelength dependence, i.e., the polarization peaks are at a bluer wavelength than the MW ISP, similar to the ISP of reddened Type Ia SNe. The spectra at the first and second epochs (Phases +7.51 and +62.50 days) are generally similar, showing a continuum polarization with a single polarization angle of $\sim 90^{\circ}$. At the same time, the polarization shows a slight increase of the continuum polarization as well as emergence of some line polarization, which corresponds to the line features in the SN spectrum (see Figures 1 and B1). Here, we judge that the discrepancy at $\lambda \leq 4500 \,\text{Å}$ is likely due to the lack of signal, i.e., the incomplete extraction of the spectra (see Figure B1) and that at the other wavelengths might be due to the intrinsic SN polarization. We will discuss this additional component, probably from the aspherical structure in the SN ejecta, in a forthcoming paper. In the following discussion, we thus use the first-epoch spectrum as a pure ISP component of SN 2022aau. SN 2022ame also shows a high polarization degree of $P \sim 1.5\%$ at $\lambda \sim 4500 \, \text{Å}$, as well as smooth wavelength dependence with a peak around 5300 Å, similar to the MW ISP. There is no noticeable time evolution between the two epochs, and in the following discussion, we therefore use the averaged spectrum from the first and second epochs for SN 2022ame.

Normally, Type II SNe show low polarization ($\lesssim 0.1\%$) at early photospheric phases (i.e., within a few months after the explosion; e.g., Wang & Wheeler 2008), implying that the outermost layers of their progenitors are relatively spherical. In addition, the polarization that originates from the SN ejecta should have a constant continuum polarization degree through all wavelengths, because the scattering processes in the SN ejecta are dominated by electron scattering, whose opacity is gray (see, e.g., Nagao et al. 2018). Even in the extreme case of SN 2013ej with a large polarization degree (with no wavelength dependence) just after the explosion, which is interpreted to originate in an aspherical photosphere created by an aspherical circumstellar-material interaction, the continuum polarization was limited to a $\sim 0.5\%$ level (Nagao et al. 2021). Such a high

a Days relative to the discovery. The observational data will be available in the ESO Science Archive Facility at http://archive.eso.org.

¹¹ IRAF is distributed by the National Optical Astronomy Observatory, which is operated by the Association of Universities for Research in Astronomy under a cooperative agreement with the National Science Foundation.

 $^{^{12}}$ http://www.eso.org/sci/facilities/paranal/instruments/fors/doc/VLT-MAN-ESO-13100-1543_P07.pdf

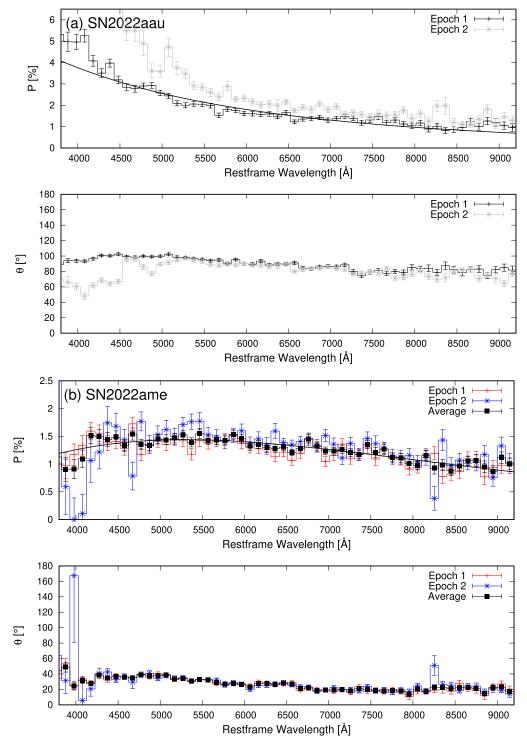


Figure 1. Top two panels: polarization degree P and angle θ for SN 2022aau at epochs 1 (Phase +8.55 days; black) and 2 (Phase +63.54 days; gray). The black solid line corresponds to the best-fit Serkowski curve. Bottom two panels: same as upper panels but for SN 2022ame at epochs 1 (Phase +5.24 days; red) and 2 (Phase +35.16 days; blue) as well as the weighted average of the values (black).

intrinsic polarization ($P \gtrsim 1.5\%$) has not been previously observed in any other Type II SN at such early phases (within a few months after explosion). Since SNe 2022aau and 2022ame show both a high polarization and a significant wavelength dependence at early phases, their polarization is expected to be imposed externally.

A straightforward interpretation is the ISP, i.e., the polarization due to extinction by aspherical dusts grains aligned in a magnetic field. The Galactic reddening along the lines of sight to SNe 2022aau and 2022ame is E(B-V)=0.021 and 0.012 mag, respectively (Schlafly & Finkbeiner 2011). With these values, the empirical relation found by Serkowski et al. (1975; $P_{\rm max} \le 9E(B-V)$) suggests that the Galactic ISP for SNe 2022aau and 2022ame should be lower than \sim 0.2% and \sim 0.1%, respectively. Therefore, we conclude that the ISP toward SNe 2022aau and 2022ame originates mainly from the dust in

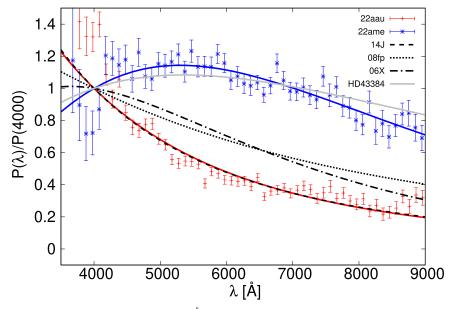


Figure 2. Wavelength dependence of the polarization normalized at 4000 Å toward SNe 2022aau (red) and 2022ame (blue) with their best-fit Serkowski curves. For comparison, the data of three Type Ia SNe (SNe 2014J, 2008fp, and 2006X; Patat et al. 2015) and a Galactic star (HD 43384; Cikota et al. 2018) are also plotted.

their host galaxies. Since we do not see the time evolution of the ISP in both SNe, the dust that contributes to the ISP should be located in not a circumstellar (CS) scale (\lesssim 0.1 pc; where the dust originates from the progenitor systems of these SNe) but an IS scale (\gg 0.1 pc; where the dust is not directly related with the progenitor systems). The fact that Na I D line and the reddening are also constant toward time (see Appendix B) supports this conclusion.

The other possible external source of polarization with a blue peak is scattering by CS dust around SNe (e.g., Patat 2005; Nagao et al. 2017, 2018). However, this scenario is difficult to explain considering the observed polarization for SNe 2022aau and 2022ame. The polarization degree in this scenario is determined by the relative strength between the SN light and the scattered-echo light. Roughly speaking, to increase the scattered-echo flux toward the SN light, we need to have a larger-solid-angle CSM, which creates more spherical CSM distribution and thus reduces the polarization degree of each scattered photon. As a result, there is an upper limit for the polarization degree that can be created by this scenario toward an assumed input light curve, although, in reality, the echo process is complicated as it depends not only on the time evolution of the central source but also on many other factors, e.g., dust optical properties, the multiple-scattering effects, etc. It has been shown that the polarization level expected in the CSM echo scenario is limited to $\sim 0.1\%$ during the plateau phase of Type IIP SNe, even considering additional factors (Nagao et al. 2017, 2018). In addition, since the scattered echo has a delay time, it cannot contribute to the very early phases as we took spectropolarimetry of SNe 2022aau and 2022ame (Phases +7.51 and +2.59 days, respectively). If we assume that the dust locates just after the dust evaporation radius (\sim 0.01 pc for a typical brightness of Type IIP SNe), then the typical delay time is $t_{\rm delay-time} = r_{\rm evp}/c \sim 10$ days. In the dust scattering scenario, we should also see the time variation of the polarization degree from the early epoch and the latter epoch, which we did not observe for our targets.

SNe 2022aau and 2022ame show substantial reddening in their photometric and spectroscopic properties, and are

significantly redder than other Type II SNe at similar phases (see Figure B1 in Appendix B). The equivalent widths of the Na I D lines formed in the host galaxies of SNe 2022aau and 2022ame also indicate very high extinction: EW_{Na I} = 4.8 and 1.4 Å for SNe 2022aau and 2022ame (see Figure B1 in Appendix B), respectively, imply $E(B-V) \gtrsim 0.6$ mag based on the empirical relation derived by Poznanski et al. (2012). This value would be converted into $P_{\text{max}} \gtrsim 5.4\%$ if the above Galactic Serkowski relation is applicable also in these galaxies. The inferred high extinction is in agreement with the high polarization degrees, supporting the conclusion that the ISP within the host galaxies is very likely responsible for the polarization observed toward the two Type II SNe.

The ISP angle traces the direction of the magnetic field in the region where the ISP is formed, since the polarization occurs through the differential absorption of the electromagnetic wave by an aspherical dust grain aligned with the local magnetic field (e.g., Davis & Greenstein 1951). In a spiral galaxy the direction of the magnetic field globally follows the direction of the spiral arms (e.g., Beck 2015), even though the magnetic field and thus the ISP might suffer local perturbations, e.g., from SNe (Ntormousi 2018). The polarization angle in SN 2022aau arguably corresponds to the spiral structure at the location of the SN in its host galaxy, supporting the above interpretation of the origin of its polarization (see Figure A1 in Appendix A). The polarization angle in SN 2022ame, on the other hand, does not match any large-scale structure at the location of the SN. Even though the origin of the alignment/misalignment between the global galaxy structure and the local magnetic field is not fully clear (see, e.g., Beck 2015; Beck et al. 2020), this may be the result of, e.g., of a local perturbation of the magnetic field.

Figure 2 shows the wavelength dependence of the ISP toward SNe 2022aau and 2022ame, as compared with selected Type Ia SNe and a Galactic star. The wavelength dependence of the ISP toward SN 2022aau deviates similarly from that of the MW as those toward some Type Ia SNe, i.e., the polarization peaks are at a shorter wavelength ($\lambda_{max} \lesssim 4000 \text{ Å}$) than the typical ISP in the MW ($\lambda_{max} \sim 5500 \text{ Å}$).

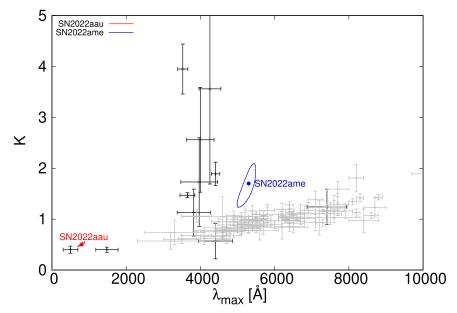


Figure 3. The ISP λ_{max} –K diagram showing the Type II SNe 2022aau (red) and 2022ame (blue) from this study. Several Type Ia SNe (black crosses; Patat et al. 2015; Zelaya et al. 2017; Cikota et al. 2018) and a large number of MW stars (gray crosses; Whittet et al. 1992) are also included. The colored points show the best-fit values of the Type II SNe, and the lines represent the 1σ confidence intervals for the fitting.

This is evidence for the presence of non-MW-like dust in its host galaxy, implying a significantly enhanced abundance of small grains compared to MW dust, as suggested for dust in the host galaxies of reddened Type Ia SNe (e.g., Patat et al. 2015; Chu et al. 2022). This finding implies that such non-MW-like dust might be more common than expected in certain regions of galaxies, which might affect the picture of the star/planet formation in galaxies. On the other hand, the ISP of SN 2022ame is consistent with MW-like ISP, implying the existence of MW-like dust in its host galaxy. The two examples presented in this paper thus confirm that dust properties in external galaxies are diverse.

We have derived the wavelength dependence of the ISP by fitting the polarization spectra with the Serkowski curve (Serkowski et al. 1975):

$$P(\lambda) = P_{\text{max}} \exp\left[-K \ln^2\left(\frac{\lambda_{\text{max}}}{\lambda}\right)\right]. \tag{1}$$

The derived best-fit values for the parameters $P_{\rm max}=13.72^{+4.23}_{-0.14}\%,~\lambda_{\rm max}=800^{+90}_{-110}~{\rm \AA},~{\rm and}~K=0.5^{+0.1}_{-0.1}~{\rm for}~{\rm SN}~2022aau~{\rm and}~P_{\rm max}=1.44^{+0.01}_{-0.06}\%,~\lambda_{\rm max}=5300^{+190}_{-310}~{\rm \AA},~{\rm and}~$ $K = 1.7^{+0.4}_{-0.4}$ for SN 2022ame. Here, from the empirical relation of Serkowski et al. (1975), these values of λ_{max} imply $R_V \sim 0.4$ and ~ 2.9 for SNe 2022aau and 2022ame, respectively. In Figure 3, the best-fit values and the 1σ confidence levels for the fitting are shown on the λ_{max} –K plane. SN 2022aau is located far from the cloud of the MW stars and close to some of Type Ia SNe. SN 2022ame is close to the cloud of the MW stars, even though it still shows a slightly larger value of K compared to the MW stars at more than 1σ confidence. It is noted that, since the best-fit value of λ_{max} for SN 2022aau is outside the wavelength range of our observations (3800–9200 Å), the estimated values for SN 2022aau are not as reliable as those for SN 2022ame and the MW stars. However this does not affect the qualitative conclusion of a fundamental difference between SN 2022aau and the MW stars because the ISP peaks of the MW stars are caught by the observations.

Our results suggest that further investigation of IS dust properties using polarimetry of reddened SNe, in order to clarify the universality of such non-MW-like dust in other external galaxies, is highly promising. Furthermore, in order to identify the origin of such non-MW-like dust, it is important to study the dependence of the dust properties on environmental conditions such as gas density, strength of IS radiation field, strength of magnetic field, metallicity, etc.

This paper is based on observations collected at the European Southern Observatory under ESO program 108.228K.001. We are grateful to ESO's Paranal staff for the execution of the observations in service mode and the support astronomer, Paola Popesso, for the help with the arrangement of the observations. The transient alert system developed by Steven Williams was helpful for our target selections. T.N. thanks Masaomi Tanaka, Jian Jiang, Santiago González-Gaitán, Claudia P. Gutiérrez, and Antonia Morales-Garoffolo for useful discussions. T.N. is funded by the Academy of Finland project 328898. T.N. acknowledges the financial support by the mobility program of the Finnish Centre for Astronomy with ESO (FINCA). K.M. acknowledges support from the Japan Society for the Promotion of Science (JSPS) KAKENHI grants JP18H05223, JP20H00174, and JP20H04737. The work is partly supported by the JSPS Open Partnership Bilateral Joint Research Project between Japan and Finland (JPJSBP120229923). H.K. is funded by the Academy of Finland projects 324504 and 328898. M.B. acknowledges support from the Swedish Research Council (Reg. No. 2020-03330). M.B. acknowledges support from the Swedish Research Council (Reg. No. 2020-03330) and the European Union's Horizon 2020 Programme under the AHEAD2020 project (grant agreement No. 871158).

Facility: VLT (ESO).

Appendix A The ISP Angle in the Host Galaxies

The VLT/FORS2 acquisition images of the SNe (2022aau and 2022ame) and their host galaxies (NGC 1672 and NGC 1255, respectively) are shown in Figure A1.




Figure A1. VLT/FORS2 acquisition images of the SNe in this study and their host galaxies. The red crosses show the SN locations and the longer bars show the directions of the polarization angles of their ISP.

Appendix B Spectra

The VLT/FORS2 flux spectra of the SNe (2022aau and 2022ame) are shown in Figure B1. They are very reddened compared with those of SN 1999em, whose estimated dust extinction is $E(B-V)\sim 0.1$ mag (Baron et al. 2000). This also supports that SNe 2022aau and 2022ame suffer from substantial dust extinction.

Here, we investigate the time evolution of the reddening. We assume that the observed spectra of 99em at similar epochs (ignoring its extinction, which is small, i.e., $E(B-V)\sim0.1$) is the original spectra of SN 2022aau and 2022ame before the extinction. Here, we scale the observed spectra of SN 1999em so that they have similar flux values with those of SNe 2022aau and 2022ame at the continuum regions around 8000 Å (see

Figure B1). If we derive the reddening by comparing the spectra of SNe 2022aau and 1999em at the earlier phases (Phases +7.51 and +6 days, respectively) and apply this derived reddening to the spectrum of SN 1999em at latter epoch (Phase +81 days), this reddening-corrected spectrum of SN 1999em looks similar to the spectra of SN 2022aau at the latter epoch (Phase +62.50 days; see Figure B1). We obtain the same result for SN 2022ame as well (see Figure B1). This implies that the reddening does not change with time in both cases of SNe 2022aau and 2022ame.

Furthermore, the strength of the Na I D absorption lines, which should originate from the gas that contributes to the extinction, are time independent in both cases (see Figure B2). These facts support that the dust that contributes to the ISP should be located not in a CS scale but an IS scale.

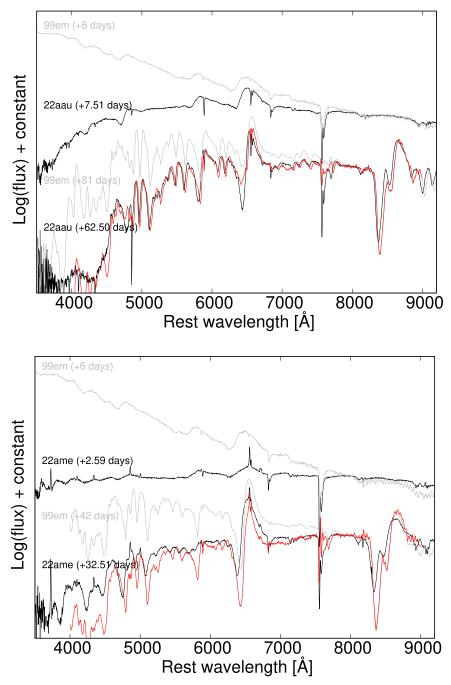


Figure B1. The observed spectra of SNe 2022aau and 2022ame (black lines; without dust extinction correction), compared with those of the Type IIP SN 1999em (gray lines; without dust extinction correction) taken from Hamuy et al. (2001) and Leonard et al. (2002). The phases of SN 1999em are counted from the explosion date (1999 October 24.1) estimated by Gutiérrez et al. (2017). The spectra of SN 1999em that are corrected by the estimated reddening from the first epochs toward SNe 2022aau and 2022ame, respectively, are shown with the red lines.

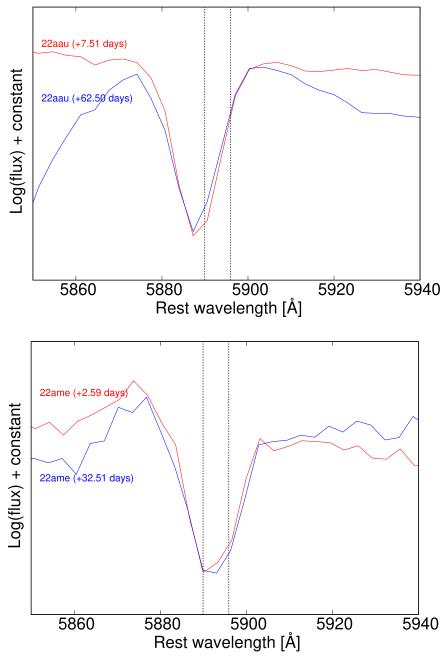


Figure B2. The Na I D absorption lines of SNe 2022aau and 2022ame at the redshift of their host galaxy. The vertical dotted lines indicate the wavelength of the Na I D lines (5889.950 and 5895.924 Å).

ORCID iDs

Takashi Nagao https://orcid.org/0000-0002-3933-7861
Ferdinando Patat https://orcid.org/0000-0002-0537-3573
Keiichi Maeda https://orcid.org/0000-0003-2611-7269
Dietrich Baade https://orcid.org/0000-0003-1637-9679
Seppo Mattila https://orcid.org/0000-0001-7497-2994
Stefan Taubenberger https://orcid.org/0000-0002-4265-1958

Rubina Kotak https://orcid.org/0000-0001-5455-3653 Aleksandar Cikota https://orcid.org/0000-0001-7101-9831 Hanindyo Kuncarayakti https://orcid.org/0000-0002-1132-1366

Mattia Bulla https://orcid.org/0000-0002-8255-5127 Justyn Maund https://orcid.org/0000-0003-0733-7215

References

Allison, J. R., Sadler, E. M., & Meekin, A. M. 2014, MNRAS, 440, 696
Amanullah, R., Goobar, A., Johansson, J., et al. 2014, ApJL, 788, L21
Amanullah, R., Johansson, J., Goobar, A., et al. 2015, MNRAS, 453, 3300
Appenzeller, I., Fricke, K., Fürtig, W., et al. 1998, Msngr, 94, 1
Baron, E., Branch, D., Hauschildt, P. H., et al. 2000, ApJ, 545, 444
Beck, R. 2015, A&ARV, 24, 4
Beck, R., Berkhuijsen, E. M., Gießübel, R., & Mulcahy, D. D. 2020, A&A, 633, A5
Bostroem, K. A., Andrews, J., Sand, D. J., et al. 2022b, TNSCR, 233, 1
Bostroem, K. A., Meza, N., Janzen, D., et al. 2022a, TNSTR, 150, 1
Burns, C. R., Stritzinger, M., Phillips, M. M., et al. 2014, ApJ, 789, 32
Chu, M. R., Cikota, A., Baade, D., et al. 2022, MNRAS, 509, 6028
Cikota, A., Deustua, S., & Marleau, F. 2016, ApJ, 819, 152
Cikota, A., Hoang, T., Taubenberger, S., et al. 2018, A&A, 615, A42
Davis, L., Jr., & Greenstein, J. L. 1951, ApJ, 114, 206

```
Draine, B. T. 2003, ARA&A, 41, 241
Elias-Rosa, N., Benetti, S., Cappellaro, E., et al. 2006, MNRAS, 369, 1880
Elias-Rosa, N., Benetti, S., Turatto, M., et al. 2008, MNRAS, 384, 107
Fitzpatrick, E. L., & Massa, D. 2007, ApJ, 663, 320
Folatelli, G., Phillips, M. M., Burns, C. R., et al. 2010, AJ, 139, 120
Gutiérrez, C. P., Anderson, J. P., Hamuy, M., et al. 2017, ApJ, 850, 89
Hamuy, M., Pinto, P. A., Maza, J., et al. 2001, ApJ, 558, 615
Itagaki, K. 2022, TNSTR, 219, 1
Koribalski, B. S., Staveley-Smith, L., Kilborn, V. A., et al. 2004, AJ, 128, 16
Kowalski, M., Rubin, D., Aldering, G., et al. 2008, ApJ, 686, 749
Krisciunas, K., Prieto, J. L., Garnavich, P. M., et al. 2006, AJ, 131, 1639
Leonard, D. C., & Filippenko, A. V. 2001, PASP, 113, 920
Leonard, D. C., Filippenko, A. V., Gates, E. L., et al. 2002, PASP, 114, 35
Maund, J. R., Wheeler, J. C., Patat, F., et al. 2007, MNRAS, 381, 201
Nagao, T., Maeda, K., & Tanaka, M. 2017, ApJ, 847, 111
Nagao, T., Maeda, K., & Tanaka, M. 2018, ApJ, 861, 1
Nagao, T., Patat, F., Taubenberger, S., et al. 2021, MNRAS, 505, 3664
Nobili, S., & Goobar, A. 2008, A&A, 487, 19
```

```
Ntormousi, E. 2018, A&A, 619, L5
Patat, F. 2005, MNRAS, 357, 1161
Patat, F., Maund, J. R., Benetti, S., et al. 2010, A&A, 510, A108
Patat, F., & Romaniello, M. 2006, PASP, 118, 146
Patat, F., Taubenberger, S., Cox, N. L. J., et al. 2015, A&A, 577, A53
Poznanski, D., Butler, N., Filippenko, A. V., et al. 2009, ApJ, 694, 1067
Poznanski, D., Prochaska, J. X., & Bloom, J. S. 2012, MNRAS,
Schlafly, E. F., & Finkbeiner, D. P. 2011, ApJ, 737, 103
Serkowski, K., Mathewson, D. S., & Ford, V. L. 1975, ApJ, 196, 261
Siebert, M., & Foley, R. 2022, TNSCR, 170, 1
Tartaglia, L., Sand, D. J., Valenti, S., et al. 2018, ApJ, 853, 62
Tonry, J. L., Denneau, L., Heinze, A. N., et al. 2018, PASP, 130, 064505
Tripp, R. 1998, A&A, 331, 815
Wang, L., & Wheeler, J. C. 2008, ARA&A, 46, 433
Wang, X., Li, W., Filippenko, A. V., et al. 2008, ApJ, 675, 626
Whittet, D. C. B., Martin, P. G., Hough, J. H., et al. 1992, ApJ, 386, 562
Zelaya, P., Clocchiatti, A., Baade, D., et al. 2017, ApJ, 836, 88
```